

hBCMA

Nomenclature C57BL/6Smoc-*Tnfrsf17*^{em1(hBCMA)Smoc}

Cat. NO. NM-HU-200228

Strain State Repository Live

Gene Summary

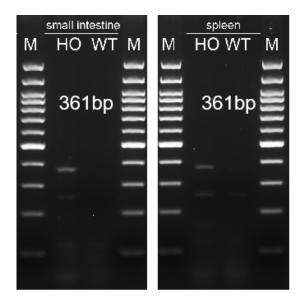
Gene Symbol Tnfrsf17	Synonyms	BCM; BCMA; Tnfrsf13; Tnfrsf13a
	NCBI ID	<u>21935</u>
	MGI ID	<u>1343050</u>
	Ensembl ID	ENSMUSG00000022496
	Human Ortholog	TNFRSF17

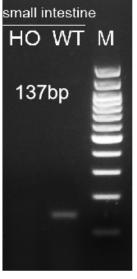
Model Description

The endogenous mice Bcma gene was replaced by human BCMA gene.

*Literature published using this strain should indicate: hBCMA mice (Cat. NO. NM-HU-200228) were purchased from Shanghai Model Organisms Center, Inc..

Validation Data





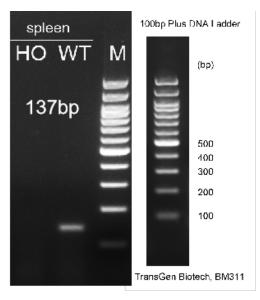




Fig.1 Detection of BCMA expression in small intestine and spleen by RT-PCR.

Wild type: only one band at 137 bp with primers F1/R1 (mBcma);

Homozygous: only one band at 361 bp with primers F2/R2 (hBCMA).

Abbr. M, DNA marker; HO, homozygous; WT, wild type.

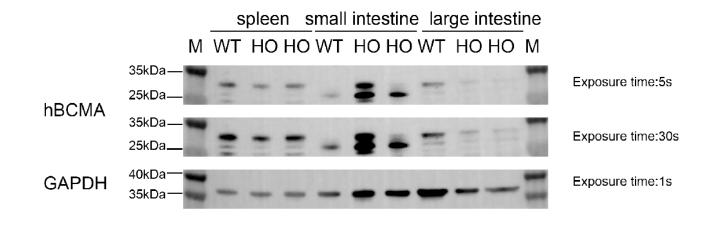


Fig.2 Expression characterization of hBCMA in hBCMA mice by WB.

Abbr. HO, homozygous; WT, wild type.

Note. The anti-human BCMA Antibody cross-reacted with mouse BCMA and humanized BCMA.